


For fitness, relaxation and fun

For Fitness Relaxation and Fun

SWIM SPA Aqua Life Hydro Swim Series



Treat yourself to a new, healthier lifestyle. You deserve it!

Be yourself

Get healthy in the convenience and privacy of your own garden. The swim spa gives you a low impact, full body workout that builds muscle, increases endurance and burns calories.

Be together

Create unforgettable moments with your loved ones as you immerse yourselves in the water's comforting warmth. The swim spa offers a private and secure environment to unwind, release stress, and engage in quality family time.

Be outside

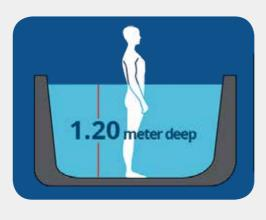
Pause and bask in the beauty of stunning sunsets, starry nights, falling snow, changing leaves, and more. You have a private retreat with a swim spa just steps away from your door. Surrounded by nature, you can fully appreciate the captivating scenery we often overlook.





Experience Freedom in Every Stroke

2.35m width swim spa provides a more spacious swimming area, allowing for a more comfortable and natural swimming experience.



Innovative design for extended swimming area

A more spacious and continuous swimming area, whether you swim competitively or are interested in building endurance, a Riptide Swim Spa puts your goals within reach.



Swim line This line contrasts for easy positioning in the swim stream. Made from durable EVA resin, it stays flexible in cold temps, offers foot protection, resists aging and ozone, and won't peel.

Ingenious design for maximum comfort



Standard Depth

A standard 1.2m depth swim spa is easier to access and less cost to heat and maintain than an extra deep model





Unleash your best swimming performance

Riptide's revolutionary patented 3 inch turbo swim jets provide a powerful yet smooth flow, for an unparalleled swimming experience.

Correct jet positioning is crucial, low or wide jets just waste water flow. Our swim jets target the shoulders and chest to create maximum balance.

Patented 3-inch power flow swim jets



Indulge in a truly professional quality swimming experience with the very best swim jets on the market.

Revolutionary honeycomb design, which is different to every other direct injection jet on the market. This allows a more uniform flow pattern without any vortex turbulence.

Power flow swim jets for targeted resistance powered by high flow pumps, allowing maximum smooth water flow.

Correct jet positioning is crucial. Our swim jets target the shoulders and chest for maximum resistance.



Fun and relaxation for the whole family



Creating the perfect massage



Point map massage jet layout

Riptide combine precision massage and a scientific seating layout to offer the proven benefits of hydrotherapy and the stimulation provided by hydrotherapy massage - using targeted water jets to loosen muscles, stimulate blood flow and create a total body feeling of wellness.

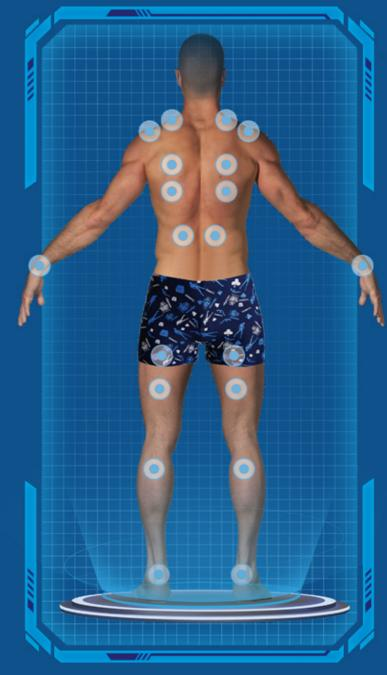


Unleash surging force

Elevate your hydrotherapy experience with our cutting-edge high-power massage pumps. Delivering a powerful yet soothing hydrotherapy experience via an array of adjustable stainless steel jets.

Diverse jet combination

Different jet configurations on each seat provide a varied and targeted massage for different muscles groups.



Customise Your Own Massage Experience Precision-crafted stainless steel hydrotherapy jets.
Performing various actions, adjust each jet individually for a great targeted massage.





2.5 Inch Jet Internal-Directional

3 Inch Jet Single-Spin



Full body massage recliner Experience the relaxation of your entire body all at once - from your neck to your toes.



Accu-pressure back massage A number of accu-pressure jets are used in one seat to precisely target pressure points in the back and lower neck.



Massage Wall

The massage wall is just what you need after a workout to make you feel better, ease muscle pain, improve circulation, and help you recover from a strenuous event faster.




4 Inch Jet Single-Spin



5 Inch Jet Single-Spin





Energy efficiency far exceeding CEC standards

+ The CEC energy test is a necessary certification for SPA products in California, USA.

Test Conditions: 1.Fill tank with water at 15cm from top or center of skimmer spacing. 2.Use thermostat and circulation pump to heat water to 39 ± 1 $_{\rm C}$. 3.Stable water temperature, ambient temp at 17 $_{\rm C}$, test for 72 hours. Calculate hourly power consumption using: V: U.S. gallons (1 gallon = 3.7854 liters) Pmax: max power consumption per hour in watts.

Test Method:

Keep thermostat and circulation pump on, unplug other loads. Set low recirculation cycle, cover with thermal cover. Maintain water temp for 4 hours, note meter power. After room temp drops to CEC standard, record current meter power. After 72 hours, record power again. Compare actual power with theoretical value to check compliance. Test Note: Theoretical CEC value is affected by water injected into prototype, leading to variations due to human errors.



5-Stage Platinum Lock Insulation System



High density foam cover

High-quality hot tub cover with high density core foam and aluminium reinforced centre supports. Premium vinyl cover which is durable and easy clean, supplied with 4 safety locking straps and easy lifting handles.




Full Foam Internal Insulation

Full foam insulation is the most energy efficient insulation solution on the market, creating a formidable thermal barrier.



Thermo shield side skirts

Thermo shield aluminium side skirts are constructed from 2 layers of aluminium and 1 layer of plastic, finished in a stylish, weatherproof grey woodgrain finish. This not only gives a stylish look, but is stronger and more energy efficient.



Platinum Lock Insulation Material

This highly flexible insulation leads the way in heat retention and is made up of 25mm high density sponge foam and 1mm aluminium heat shield.



Solid plastic base

A solid plastic base creates not only a stikeeps rodents and pests at bay.

A solid plastic base creates not only a strong support system but also helps with heat loss and




Ozone mixing chamber vastly improves bacteria reduction

Unlike other hot tub brands that simply pump ozone into the middle of the spa, affecting just a small portion of the water near the outlet, Riptide use a proprietary mixing chamber to pre-treat the water with ozone before adding it to the spa. This greatly increases the efficiency of the ozone, with a massive proven reduction in free-floating bacteria and germs.







High efficiency filtration Highly efficient blue filters quickly remove debris from your spa, ensuring a safe and clean experience is always ready for you.

Food-grade water quality Enjoy food-grade water quality with NSF food-grade hoses, ensuring that the water meets drinking standards and protects you and your family from harmful chemicals.

Enjoy unrivalled water purity

Our efficient antibacterial filtration system provides crystal clear, food-grade water.

Free-Floating Bacteria





ut ozone mixing chambe

Riptide spa with ozone mixing chamb



Energy-efficient

Powered by a high-performance pump, our system ensures low energy consumption and efficient energy-saving, allowing you to relax and enjoy your spa worry-free.







balance between style and functionality.



6 mode settings let you take full advantage of your heat pump to optimise your savings: Eco Heat, Smart Heat, Eco Auto, Smart Auto, Cool, and Electric.



Customisable maintenance reminders can be set to remind you to perform tasks such as filter cleaning and and water changes when needed



Play your favourite music directly from your spa with a high-quality, integrated Bluetooth stereo system



With 18 years of experience, the SPATECH control system offers a new world of possibilities for spa users.

The state-of-the-art hot tub pack features integrated WiFi connectivity, meaning easy and convenient control of your spa, whether you're at home or away.

- High class warranty up to 5 years
- Power saving monitoring
- Water free touchscreen
- Engineer friendly
- WiFi controller
- Heat pump compatible*
- Smartspa TM







The new fully-featured TP10 system from SPATECH includes all the premium features you'd expect, and offers the perfect



Thanks to its simple and efficient configuration, the bright LCD touchscreen keypad is is intuitive, user friendly, and simple to operate



4 x Preset modes allow you to choose the best suited to your spa needs and maximise efficiency and reduce running costs: Standard, energy-saving, vacation and sleep mode.



Integrated WiFi gives you full control of your spa via a convenient smartphone app, whether you're at home or away



Full touchscreen control

Choose your favourite tracks or playlists from the intuitive touchscreen





Great for kids, less experienced swimmers and aerobic training.

Includes hidden transducer speakers & subwoofer

Unlike traditional speakers that produce sound waves that travel through the air to reach our ears, our transducer speakers are attached discretely underneath the shell, and are designed to transmit sound waves directly through the water.

This means that you won't just hear your music, but you'll actually feel it too!



Exercise band (optional)

A variety of exercises can be performed for different muscle groups and fitness levels to help improve flexibility mobility and balance.





Joint-friendly water sports with a variety of accessories



Swim Pole (optional)

The swim pole assists you in staying afloat, helps keep you in a straight lane, adds resistance if required and aids you to become a more efficient and faster swimmer. Whether you're a novice or competitive swimmer the swim pole can help you to improve your swim.







Whitehaven

SPECIFICATION

Dimensions	3540 x 230	
Ergonomic seating	8 seats +	
Water capacity		
Dry weight		
Power supply		
MASSAGE SYSTEM		
Massage jets		
Air pump	400W Prehe	
Air jets		
WATER CARE SYSTEM		
Filtration Pump	1 x 0.5HP High flow filtr	
Sanitizer system	High-efficient mixed ozone	
Filtration system	50sqft f	
Plumbing	NS	
INSULATION SYSTEM	5-Stage Platinum Loc	
QUICKWATER PROFESSIONAL SWIMMING TRAINING SYSTEM		
Swim Jets		
10-speed swimming		
High Performance Swimming Pumps		
Swim pipe		
Swim Pole base & HandRail		

CONTROL SYSTEM

Control system Control panel

LIGHTING

Waterlevel Light | Large LED | Backlit controls



TOUCHSCREEN PANEL



WiFi INCLUDED



CD OZONE



BLUETOOTH STEREO



BEST WARRANTY



HEAT PUMP READY



00 x 985 mm + 2 loungers 3100 L 643 Kg 32 Amp

78 eated blower 18

ration pump sterilisation filtration x 2 NSF PVC Hose

ock Full Foam

× 3 x 3HP 2" ×

Spatech CA300-3KW Touch Screen TP10





Aqua Life Hydro 4.0

SPECIFICATION		
Dimensions	38	
Ergonomic seating		
Water capacity		
Dry weight		
Power supply		
MASSAGE SYSTEM		
Massage jets		
WATER CARE SYSTEM		
Filtration Pump	1 x 0.5HP Higl	
Sanitizer system	High-efficient mix	
Filtration system		
Plumbing		
INSULATION SYSTEM	5-Stage Pla	
QUICKWATER PROFESSIONAL SWIMMING TRAINING SYST		
Swim Jets		
10-speed swimming		
High Performance Swimming Pumps		
Swim pipe		
Swim Pole base & HandRail		
CONTROL SYSTEM		

Control system **Control panel**

LIGHTING

Waterlevel Light | Large LED | Backlit controls

FULL FOAM



TOUCHSCREEN PANEL



WiFi INCLUDED



CD OZONE



BLUETOOTH STEREO



BEST WARRANTY



HEAT PUMP READY





3850 x 2200 x 1190 mm 5 seats + 1 lounger 4000 L 834 Kg 32 Amp

44

gh flow filtration pump ixed ozone sterilisation 50sqft filtration x 2 NSF PVC Hose

latinum Lock Full Foam

TEM

3"Turbo jets x 4 × 3 x 3HP 2" \checkmark

Spatech CA300-3KW Touch Screen TP10





Aqua Life Hydro 4.4

SPECIFICATION

Dimensions Ergonomic seating Water capacity Dry weight Power supply

MASSAGE SYSTEM

Massage jets Massage wall

WATER CARE SYSTEM

Filtration Pump Sanitizer system Filtration system Plumbing

INSULATION SYSTEM

QUICKWATER PROFESSIONAL SWIMMING TRAINING SYSTEM

Swim Jets 10-speed swimming High Performance Swimming Pumps Swim pipe Swim Pole base & HandRail

CONTROL SYSTEM

Control system **Control panel**

LIGHTING

Waterlevel Light | Large LED | Lifting fountain light | Backlit controls

FULL FOAM



TOUCHSCREEN PANEL



WiFi INCLUDED



CD OZONE



BLUETOOTH STEREO



BEST WARRANTY



HEAT PUMP READY





4430 x 2350 x 1290 mm 3 seats + 1 lounger 6100 L 804.5 Kg 32 Amp

45 $\sqrt{}$

1 x 0.5HP High flow filtration pump High-efficient mixed ozone sterilisation 50sqft filtration x 2 NSF PVC Hose

5-Stage Platinum Lock Full Foam

3"Turbo jets x 2 2 x 3HP 2" $\sqrt{}$

Spatech CA300-3KW Touch Screen TP10





Aqua Life Hydro 5.5

SPECIFICATION

Dimensions	
Ergonomic seating	
Water capacity	
Dry weight	
Power supply	
MASSAGE SYSTEM	
Massage jets	
Massage wall	
WATER CARE SYSTEM	
Filtration Pump	1 x 0.5H
Sanitizer system	High-efficier
Filtration system	
Plumbing	
INSULATION SYSTEM	5-Sta

QUICKWATER PROFESSIONAL SWIMMING TRAINING SYSTEM

Swim Jets 10-speed swimming High Performance Swimming Pumps Swim pipe Swim Pole base & HandRail

CONTROL SYSTEM

Control system **Control panel**

LIGHTING

Waterlevel Light | Large LED | Lifting fountain light | Backlit controls

FULL FOAM



TOUCHSCREEN PANEL



WiFi INCLUDED



CD OZONE



BLUETOOTH STEREO



BEST WARRANTY



HEAT PUMP READY





5495 x 2350 x 1290 mm 3 seats + 1 lounger 6900 L 1088 Kg 32 Amp

45 $\sqrt{}$

HP High flow filtration pump ent mixed ozone sterilisation 50sqft filtration x 2 NSF PVC Hose

age Platinum Lock Full Foam

3"Turbo jets x 2 2 x 3HP 2" $\sqrt{}$

Spatech CA300-3KW Touch Screen TP10+AP40





Aqua Life Hydro 6.0

SPECIFICATION

Dimensions	
Ergonomic seating	
Water capacity	
Dry weight	
Power supply	
MASSAGE SYSTEM	
Massage jets	
Massage wall	
WATER CARE SYSTEM	
Filtration Pump	1 x 0.5H
Sanitizer system	High-efficie
Filtration system	
Plumbing	
INSULATION SYSTEM	5-Sta

QUICKWATER PROFESSIONAL SWIMMING TRAINING SYSTEM

Swim Jets

10-speed swimming High Performance Swimming Pumps Swim pipe Swim Pole base & HandRail

CONTROL SYSTEM

Control system **Control panel**

LIGHTING

Waterlevel Light | Large LED | Lifting fountain light | Backlit controls



FULL FOAM



TOUCHSCREEN PANEL



WIFI INCLUDED



CD OZONE



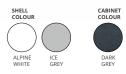
BLUETOOTH STEREO



BEST WARRANTY



HEAT PUMP READY





5915 x 2350 x 1290 mm 3 seats + 1 lounger 9235 L 1132 Kg 32 Amp

45 $\sqrt{}$

HP High flow filtration pump ent mixed ozone sterilisation 50sqft filtration x 2 NSF PVC Hose

5-Stage Platinum Lock Full Foam

3"Turbo jets x 2 2 x 3HP 2" $\sqrt{}$

Spatech CA300-3KW Touch Screen TP10+AP40





Aqua Life Hydro 6.0 Duo

SPECIFICATION

Dimensions Ergonomic seating Water capacity Dry weight Power supply

MASSAGE SYSTEM

Massage pump Massage jets Air pump Air jets

WATER CARE SYSTEM

Filtration Pump Sanitizer system Filtration system

Plumbing

INSULATION SYSTEM

QUICKWATER PROFESSIONAL SWIMMING TRAINING SYSTEM

Swim Jets 10-speed swimming High Performance Swimming Pumps Swim pipe Swim Pole base & HandRail

CONTROL SYSTEM

Spa control system Spa control panel Swimming control system Swimming control panel

LIGHTING

Waterlevel Light | Large LED | Lifting fountain light | Backlit controls



FULL FOAM



TOUCHSCREEN PANEL



WiFi INCLUDE



CD OZONE



BLUETOOTH STEREO



BEST WARRANTY



HEAT PUMP READY





5915 x 2350 x 1290 mm 3 seats + 1 lounger 7700 L 1152 Kg Spa zone 32 Amp + Swim zone 32 Amp

> 2 x 2HP 35 400W Preheated blower 12

2 x 0.5HP High flow filtration pump High-efficient mixed ozone sterilisation Spa zone: 50sqft filtration x 2 Swim zone: 50sqft filtration x 2 NSF PVC Hose

5-Stage Platinum Lock Full Foam

3"Turbo jets x 2 × 2 x 3HP 2" $\sqrt{}$

Spatech CA300-3KW Touch Screen TP10 Spatech CA300-3KW Touch Screen TP10

Discover the healing power and benefits of Hydrotherapy

Stress Relief

Soaking in a spa helps relax muscles, reduce tension, and alleviate stress. The warm water and massaging jets can calm both the body and mind.

Muscle Relaxation

The combination of heat, buoyancy, and hydrotherapy jets can help soothe sore muscles, ease muscle tension, and improve flexibility.


Improved Sleep

Using a spa before bedtime can promote better sleep by helping the body relax and inducing a deeper, more restful sleep cycle.

Stimulated Healing

The combination of heat and hydrotherapy can accelerate healing processes by improving circulation and reducing inflammation.





Lower Blood Pressure

Regular use of a spa may help lower blood pressure levels, especially when combined with relaxation techniques.

Better Circulation

The heat from a spa dilates blood vessels, leading to improved circulation, which can benefit heart health and overall cardiovascular function.

Pain Relief

Spa hydrotherapy can aid in reducing chronic pain conditions such as arthritis, fibromyalgia, and muscle soreness by increasing blood flow and releasing endorphins, the body's natural painkillers.

Weight Management

While not a direct weight loss tool, using a spa can complement weight management efforts by aiding in relaxation, potentially reducing stress-related eating, and promoting better sleep.

Why Riptide?

Riptide is a premium international brand sold across the world. At Riptide, our designs are built with you in mind. The luxurious design and superior performance of your Riptide will provide you with wide range of benefits, from our Customer Support Commitment to our Easy Care Technology and fully guaranteed warranty.

What sets Riptide apart?

Riptide stands head and shoulders above the competition due to its relentless pursuit of perfection and unwavering focus on premium quality and exceptional after-sales service. When you use a Riptide product, you'll realise why it's in a class by itself.

Exceptional after sales service

B

We offer robust logistics, storage, and transportation services in Australia, UK, France, Netherlands, Austria, and more. Our dedicated team is committed to providing ongoing support and guidance, ensuring your satisfaction and peace of mind well beyond your purchase.

Manufactured excellence

Produced by Crystal Island, Riptide along with other major world renowned spa brands originate from their state of the art 150,000m² facility. This facility delivers up to 300,000 spas and swim spas annually to approximately 46 countries. As the largest spa production facility globally, coupled with Riptide's local support network, it ensures the purchase of the best possible product.





For fitness, relaxation and fun



FIND US ON



All products are for reference only. Some specifications of the advertised products are subject to change without notice. Please refer to the actual product for accuracy. Warranty length is from date of product manufacture and may not warrant a full term to the end user.